Hopper combo AA


© Design by Dirk Wynants for Extremis, 2019

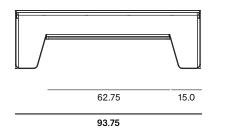
extremis[®]




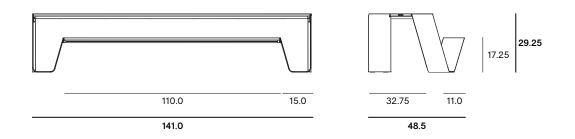
Dimensions

The Hopper combo AA is available in 3 lengths









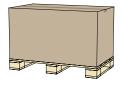
Hopper combo AA - Factsheet

Box dimensions

The Hopper combo AA comes in 4 boxes

 Box 1: Tabletop
 Box 2: bench

 Box 3: Picnic legs + mounting kit
 Box 4: Straight





Box dimensions (inch)		L	W	н	Qty	Volume (ft3)	Gross weight (њ)	Net weight (њ)	Packaging weight (Ib)
Hopper combo AA 240	Box 1	97.25	34.25	6.0	1	11.30	121.25	94.80	26.45
	Box 2	65.0	12.5	10.0	1	4.59	59.52	55.12	4.40
	Box 3	44.25	25.0	24.5	1	16.60	82.45	46.74	35.71
	Box 4	36.0	12.5	4.25	1	1.06	33.07	28.66	4.41
					Total:	33.55	296.29	225.32	70.97
Hopper combo AA 300	Box 1	119.75	34.25	6.0	1	14.13	152.12	119.05	33.07
	Box 2	95.25	12.5	10.0	1	7.06	74.96	68.34	6.62
	Box 3	44.25	25.0	24.5	1	16.60	82.45	46.74	35.71
	Box 4	36.0	12.5	4.25	1	1.06	33.07	28.66	4.41
					Total:	38.85	342.60	262.79	79.81
Hopper combo AA 360	Box 1	147.0	32.24	6.0	1	17.30	182.98	143.30	39.68
	Box 2	119.0	12.5	10.0	1	8.83	90.39	81.57	8.82
	Box 3	44.25	25.0	24.5	1	16.60	82.45	46.74	35.71
	Box 4	36.0	12.5	4.25	1	1.06	33.07	28.66	4.41
					Total:	43.79	388.89	300.27	88.62

Backrest

The backrest is available in 3 lengths

Backrest box

The backrests comes in 1 box

Box 5: Profile + supports

4.0

29.25

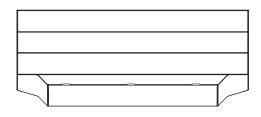
L
54.75
78.5
102.25

Box dimensions (inch)		L	w	н	Qty	Volume (m3)	Gross weight (kg)	Net weight (kg)	Packaging weight (kg)
Backrest for 240	Box 5	59.0	6.0	4.0	1	0.71	9.92	8.82	1.10
Backrest for 300	Box 5	82.75	6.0	4.0	1	1.06	11.57	9.92	1.65
Backrest for 360	Box 5	106.25	6.0	4.0	1	1.41	13.23	11.02	2.20

55.75

Cushion

The cushions are available in 4 lengths

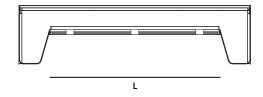


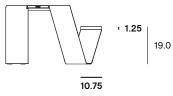
L

Cushion box

The cushions comes in 1 plastic bag

Bag 1: cushion



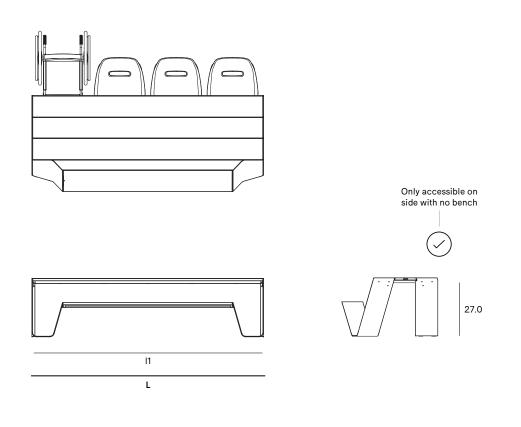


Box dimensions (inch)		L	W	н	Qty	Volume (m3)	Gross weight (kg)	Net weight (kg)	Packaging weight (kg)
Cushion for 240	Bag 1	61.75	10.75	1.25	1	0.35	3.53	3.53	0.00
Cushion for 300	Bag 1	85.5	10.75	1.25	1	0.71	4.41	4.41	0.00
Cushion for 360	Bag 1	109.0	10.75	1.25	1	0.71	5.29	5.29	0.00

Wheelchair accessibility dimensions

As specifications for wheelchair accessibility vary around the world,

plesae review the dimensions below to ensure the measurements of each solution meet the specifications of your local requirements



Dimensions (inch)	L	11
Hopper combo AA 240	93.75	93.0
Hopper combo AA 300	117.25	116.5
Hopper combo AA 360	141.0	140.25

Materials & colors

Tabletop, bend	ch, legs & backrest	Sunbrella® cu	hions	
	Black (RAL9005) Structured powder coating		Grey chiné Sunbrella Natté	
	Earth Structured powder coating		Dark taupe Sunbrella Natté	
	Beach beige (RAL1019) Structured powder coating		Coconut Sunbrella Savane	
	Off white (RAL9002) Structured powder coating		Marble Sunbrella Lopi	
	Verdigris Structured powder coating		Charcoal Sunbrella Lopi	
	Reed green (RAL6013) Structured powder coating		Leaf green Sunbrella Heritage	
	Copper brown (RAL8004) Structured powder coating		Rust Sunbrella Heritage	

Materials	Key facts	Thickness	Layer thickness	Density	In/outdoor	Water	UV color fastness	Flame retarding
		inch	micron					
Structured powder coated aluminium tabletop, bench, legs & backrest	 A technique of applying dry paint to a part Electrostatically charged and sprayed onto the object More scratch-resistant than non structured powder coating 	0.39	50 - 100	0.47 10 ³ ft/1b ³	Outdoor & indoor	n.a.	Very good: color can fade to some extent when expo- sed to UV	NEN -EN13501- 1 A2-s1 **
Sunbrella® cushions	 100% Sunbrella Acrylic Best outdoor fabric available for making cushions Dirt repellent Not waterproof, store inside! Machine washable at max. 30°C. Ironing restores the protective layer 	0.01	n.a.	9.53 oz/ft²	Outdoor & indoor	The fa- bric has a water column of 350 mm (EN 20811)	7/8 (ISO 105-B02)	/

NEN-EN13501-1 A2-sl

Satisfying the same criteria as class B for the SBI-test according to EN 13823. In addition, under conditions of a fully developed fire these products will not significantly contribute to the fire load and fire growth


Warranty

Our quality promise, made solid. Material based warranty.

Each material has unique properties, and the warranty covers issues specific to each. Steel should not rust, coatings should not peel, and wood should not rot. We have outlined the warranty coverage for all materials in our Warranty Chart for your convenience.

Based on our 30 years of expertise with wood, fabrics and metals, we now offer 5 to 15 years warranty.





Good to know

- 'Hopper' stands for 'Hop Picker', because the range is inspired by hop gardens, harvests and beer fests.
- The legs (for the benches) are cut out of an aluminium or metal sheet nearly without any loss of material.
- Hopper combo AA allows you to add more seating comfort with Captain's chairs, and allows kids in a kids chair or people in a wheelchair to join the company.



Important

- Use our packaging material for better support to attach the legs to the tabletop. 1. Leave the box on the pallet.
- 2. Remove the lid of the box. 3. Take the legs out of the box.
- 4. Put the lid back on the box. 5. Put the tabletop on top of the box. 6. Assemble the Hopper combo.





Warnings \Lambda

General

- Do not use any sharp tools to open the packaging.
- We strongly advise against using power tools.
- Tripping hazard, mind your step.
- Do not put out cigarettes on the table.
- Not grafitti proof.
- Do not leave children unattended whilst playing on . the table. To avoid danger of suffocation, keep plastic bags
- away from babies and children. Colors can differ over years and from batch to
- batch.

Product

Do not drag the table, but carry it with minimum 2 people.

- · The packaging material of the legs must stay intact, you need it to attach the legs to the tabletop.
- 9,45 inch: max. 5 people or 881,85 inch per bench 11,81 inch: max. 6 people or 1058,22 lb per bench
- 14,17 inch: max. 7 people or 1234,59 lb per bench. · Regularly clean the flat surface of the legs.

Powder coating

- White powder coating requires more maintenance.
- Do not use abrasive scouring powders or scourers as they will scratch the surface.
- Color can fade to some extent when exposed to UV. Flame retarding - NEN-EN13501-1 A2-sl -
- Satisfying the same criteria as Class B for the SBI-test according to EN13823. In addition, under conditions of a fully developed fire these products

will nog significantly contribute to the fire load and fire growth.

Dark colors can get very hot in sunny weather.

Sunbrella

- Not waterproof, store inside!
- Shake or brush off loose dirt immediately.
- UV color fasteness: 7/8 (ISO 105-B02).

The content of this document, in particular the mentioned models, is protected by copyrights and/or design rights. The present document and its content is communicated to you for information purposes only. Any partial or total reproduction or any other use without our prior written permission is strictly prohibited. This technical sheet remains subject to possible changes. All dimensions are in inch, unless mentioned otherwise. Extremis is not responsible for the errors in the documentation of products. All measurements are approximate and are provided for informational purposes only

Tech sheet 20250515

www.extremis.com/maintenance

POWDER COATED PARTS

Maintenance

Use Extremis multi cleaner, a 100% biodegradable detergent or common kitchen cleaning products. Avoid using aggressive products. These surfaces are best cleaned with a neutral cleaning product diluted in water.

- Shake or brush off loose dirt immediately.
- Spray Extremis Multi Cleaner. Use a soft brush and make circular movements.
- Let the suds soak in for a moment.
 - Rinse thoroughly to remove all soap residue.
 - Simply allow to dry.
 - It's also possible to put the cushion in a washing machine (max 40°C). Follow the cleaning instruction on the label.
 - If the cushion has metal brackets, we recommend turning the cover inside out first to avoid damaging the washing machine. In this case, leave the zipper open about 4 inch.

SUNBRELLA