Manille

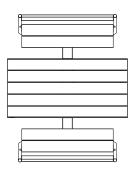
© Design by Dirk Wynants for Extremis, 2023

extremis[®]

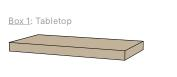


Dimensions

The Manille is available in one dimension









Box 4: Backrests

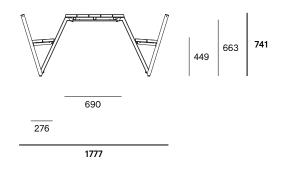
<u>Box 3</u>: Legs





1100

1440



Box dimensions (mm)		L	w	н	Qty	Volume (m3)	Gross weight (kg)	Net weight (kg)	Packaging weight (kg)
Manille	Box 1	1480	785	107	1	0,12	34,90	30,10	4,80
	Box 2	1160	390	145	1	0,07	20,60	18,20	2,40
	Box 3	843	300	139	1	0,04	13,00	11,80	1,20
	Box 4	1225	830	150	1	0,15	26,30	23,60	2,70
					Total:	0,38	94,80	83,70	11,10

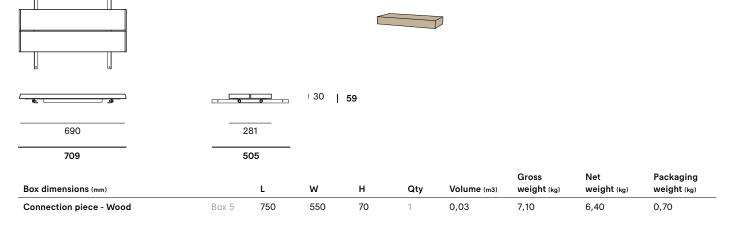
Connection piece - Wood

The connetion piece is available in one dimension

Box dimensions

The connection piece comes in 1 box

Box 5: connection piece



Connection piece - Powder coated

Box dimensions

The connection piece comes in 1 box

Box 6: connection piece



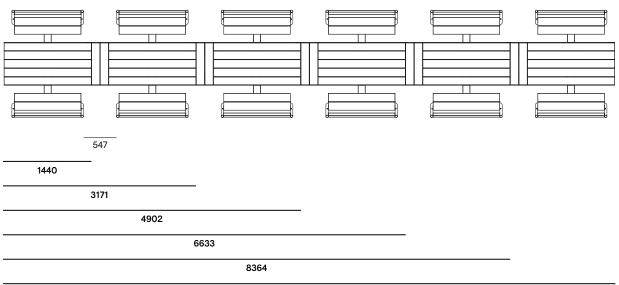
The connetion piece is available in one dimension

E

		8	0	⊤30 59						
690										
709		2	81							
Box dimensions (mm)			L	w	н	Qty	Volume (m3)	Gross weight (kg)	Net weight (kg)	Packaging weight (kg)
Connection piece - Powd	er coated	Box 6	750	550	70	1	0,03	5,00	4,00	1,00

Multiple Manilles connected with connection pieces

Adding a connection piece and an extra table always results in a 1731 cm extension



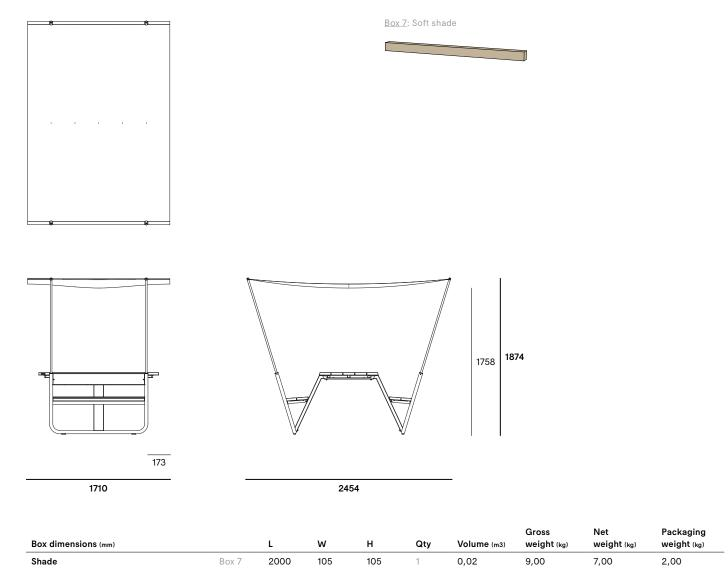


Soft shade

The soft shade is available in one dimension

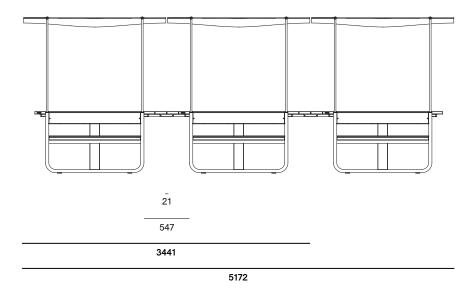
Box dimensions

The soft shade comes in 1 tube



Multiple Manilles with removable shade

Adding a Manille with removable shade always results in a 1731 cm extension



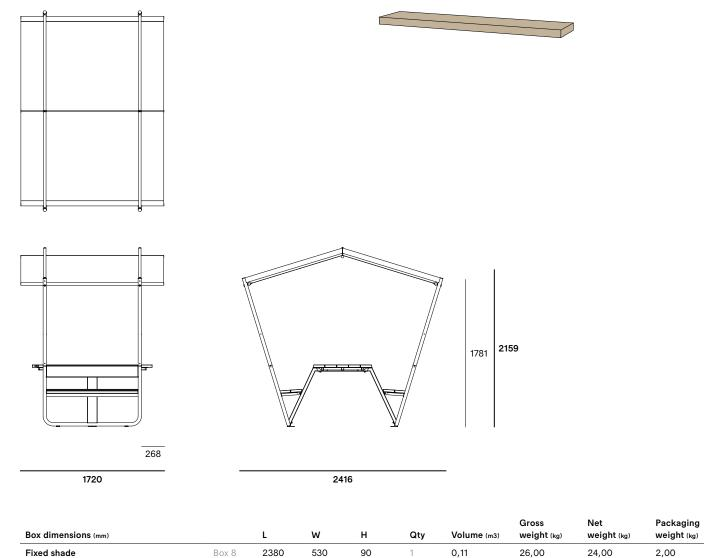
Fixed shade

The fixed shade is available in one dimension The floor fastening is supplied (screws not included)

Fixed shade box

The fixed shade comes in 1 tube

Box 8: Fixed shade



Floor fastening

0

0

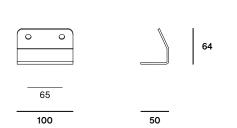
The floor fastening is available in one dimension

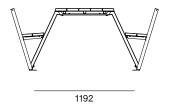
Box dimensions

The floor fastening comes in 1 box

Box 9: floor fastening





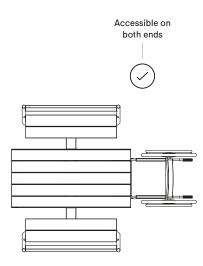


Box dimensions (mm)		L	W	Н	Qty	Volume (m3)	Gross weight (kg)	Net weight (kg)	Packaging weight (kg)
Floor fastening	Box 9	160	120	110	1	0,01	0,63	0,53	0,10

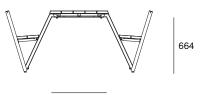
Wheelchair accessibility dimensions

As specifications for wheelchair accessibility vary around the world,

plesae review the dimensions below to ensure the measurements of each solution meet the specifications of your local requirements









Materials & colors

Tabletop & benches	Legs & fixed shade poles	
Hellwood	Earth (RGB 88 88 84) Structured powder coating	
Frame	Copper brown (RAL8004) Structured powder coating	
Galvanized steel	Cosmic cream (RAL1015) Structured powder coating	
Soft shade poles	Pistache (RAL6021) Structured powder coating	
Stainless steel 316		
Soft shade fabric	Fixed shade fabric	
White High-tech polyester	Light ivory RAL1015 Glamping tent fabric	

.

Materials	Key facts	Thickness	Layer thickness	Density	In/outdoor	Water	UV color fastness	Flame retarding
		mm	micron					
Hellwood tabletop & benches	 Durability CLASS 1 Carries the PEFC[™] label for durable forestry Feels comfortable in all weather conditions Advisable to oil the wood 	30	n.a.	600 kg/m ³	Outdoor & indoor	n.a.	Untreated wood turns grey after a while	/
Hot dip galvanized steel frame	 Most durable method for protecting metal from rusting Protective layer Very long life span 100% recyclable Cradle to Cradle Certified[™] 	2,50	50 - 100	7,50 10 ³ kg/m ³	Outdoor & indoor	n.a.	Very good, galvanization will however become less shiny when used outdoors	NEN- -EN13501- 1 A1 *
Structured powder coated stainless steel legs	 Easy to clean Stainless steel (for protection against rust), then powder coated More scratch-resistant than non structured powder coated 	2 - 8	80	8,00 10 ³ kg/m ³	Outdoor & indoor	n.a.	Very good: color can fade to some extent when expo- sed to UV	NEN- EN13501- 1 A1 *
High-tech polyester fabric (soft shade)	 Excellent resistance to marine environments Excellent tear strength and dimensional stability Easy upkeep with soapy water or Cleaner 500 Up to 28% natural light transmission 	0,45	n.a.	380 gr/m²	Outdoor & indoor	n.a.	Very good: Elab < 3 UVA 340 / 2000h***	M2 & B1
Stainless steel poles (soft shade)	 High rusting resistance Periodical maintenance required 	2	n.a.	8,00 10 ³ kg/m ³	Outdoor & indoor	n.a.	Very good	NEN- EN13501- 1 A1 *
Glamping tent fabric (fixed shade)	 Deluxe dull embossing Effortless maintenance UV resistant and flame retardant Super Opaque 	0,50	n.a.	650 gr/m ²	Outdoor & indoor		7/8 (ISO 105-B02)	M2 & B1

<u>NEN-EN13501-1 A1</u>

Class A1 products will not contribute to fire in any stage, including fully developed fire. For this reason, they are assumed to be capable of satisfying all requirements of all lower classes as well.


Warranty

Our quality promise, made solid. Material based warranty.

Each material has unique properties, and the warranty covers issues specific to each. Steel should not rust, coatings should not peel, and wood should not rot. We have outlined the warranty coverage for all materials in our Warranty Chart for your convenience.

Based on our 30 years of expertise with wood, fabrics and metals, we now offer 5 to 15 years warranty.





Good to know

- PEFC[™] certified wood originates from sustainably managed forests.
- We strongly recommend using floor fastening when combining Manille with the fixed shade
- A configuration of six Manilles with connection pieces fits on a high cube pallet.



Wheelchair accessible

Manille is wheelchair accessible on both ends of the table.



Certificates

PEFC

- Cradle to Cradle
- BIFMA (Desk and Table Products / Lounge and Public Seating)

Warnings <u>A</u>

<u>General</u>

- Do not use any sharp tools to open the packaging.
- We strongly advise against using power tools.
- Tripping hazard, mind your step
- Do not put out cigarettes on the table.
- Not grafitti proof. Do not leave children unattended whilst playing on the table.
- To avoid danger of suffocation, keep plastic bags away from babies and children.
- Colors can differ over years and from batch to batch

Product

- Do not stand or jump on the table.
- Do not drag the table, but carry it with minimum 2 people
- Max. 2 people or 300 kg per bench.

Wood

- When delivered, the wood is untreated.
- Wood is a natural material and its look is different for every slat, plank and tree.
- Wood will gradually become rougher and start to turn grey as a consequence of exposure to the sun and rain. We recommend oiling the wood at regular intervals depending from location and general weather conditions
- Clean regularly with mild detergent. Never use

a high pressure cleaner as this will roughen the wood's smooth surface and irreparably damage the wood's fiber

- Thorough cleaning with Extremis Wood Cleaner. We strongly recommend that you treat your wood
- with wood protector to protect it from stains small cracks and crevices can also appear as part of this process. We strongly advise everyone to treat the furniture with our Wood Protector.

Powder coating

- White powder coating requires more maintenance. Do not use abrasive scouring powders or scourers
- as they will scratch the surface. Color can fade to some extent when exposed to UV.
- Flame retarding NEN-EN13501-1 A2-sl Satisfying the same criteria as Class B for the
- SBI-test according to EN13823. In addition, under conditions of a fully developed fire these products will nog significantly contribute to the fire load and fire growth.
- Dark colors can get very hot in sunny weather.

Galvanized steel

- Galvanization will become less shiny when used outdoors.
- Flame retarding NEN-EN13501-1 A1 Class A1 products will not contribute to fire in any stage, including fully developed fire. For this reason,

Maintenance

www.extremis.com/maintenance

POWDER COATED PARTS

Use Extremis multi cleaner, a 100% biodegradable detergent or common kitchen cleaning products. Avoid using aggressive products. These surfaces are best cleaned with a neutral cleaning product diluted in water.

GALVANIZED PARTS

Clean with lukewarm water and a mild detergent or Extremis multi cleaner.

WOOD

- Clean regularly with mild detergent.
- Thorough cleaning with Extremis Wood Cleaner.
- Oil the wood with Extremis Wood Protector. We recommend oiling the wood at . regular intervals depending from location and general weather conditions.
- In order to smoothen the surface again after a thorough cleaning, lightly sand your wood with 120 grit sanding paper or a sanding pad.

RECOMMENDED USE

For Extremis Wood protector:

	0.5L	
2 to 3 wood care treatments	1 wood care treatment	450 - 500 ml for one Manille

PARASOL FABRICS

Use Extremis multi cleaner, a 100% biodegradable detergent or common kitchen cleaning products. Avoid using aggressive products. These surfaces are best cleaned with a neutral cleaning product diluted in water.

STAINLESS STEEL

Clean regularly with a dry cloth and some stainless steel cleaner.

F.A.Q.

- Q: Do you need to oil the wood?
- A: Just like other types of wood, wood will gradually become rougher and start to turn grey as a consequence of exposure to the sun and rain. Small cracks and crevices can also appear as part of this process. We strongly advise everyone to treat the furniture with our Wood Protector. This 100% natural oil controls the moisture level within the wood, which makes the planks stay stable for longer, and the layer of oil also helps to prevent spilled liquids from being absorbed, so that stains tend to stay superficial. It is best to repeat this treatment at regular intervals.

they are assumed to be capable of satisfying all requirements of all lower classes as well.

- Possible impurities in the immersion tank can cause black marks during galvanization, which are intrinsic to this industrial finishing technique.
- White marks on this zinc layer are also intrinsic to this procedure and will disappear when the furniture is put outdoors.
- This industrial finishing technique may result in a rougher surface. This is intrinsic to the process.

Parasol fabrics

- We advise to clean frequently.
- Keep in mind that white is a more sensitive color.

Stainless steel

- Very good UV color fastness. Flame retarding: NEN-EN13501-1 A1 - Class A1 products will not contribute to fire in any stage, including fully developed fire. For this reason they are assumed to be capable of satisfying all requirements of all lower classes as well.
- Watch out, stainless steel isn't entirely rustproof! Be sure to avoid contact with iron objects. If it does show signs of rust, clean with rust remover as quickly as possible.

The content of this document, in particular the mentioned models, is protected by copyrights and/or design rights. The present document and its content is communicated to you for information purposes only. Any partial or total reproduction or any other use without our prior written permission is strictly prohibited. This technical sheet remains subject to possible changes. All dimensions are in mm, unless mentioned otherwise. Extremis is not responsible for the errors in the documentation of products. All measurements are approximate and are provided for informational purposes only