Hopper bench


extremis[®]

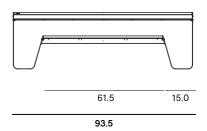
© Design by Dirk Wynants for Extremis, 2010




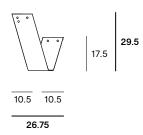
Dimensions

The Hopper bench is available in 2 lengths









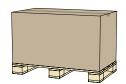
Box dimensions

The Hopper bench comes in 2 boxes

Box 1: Tabletop & bench



Box 2: Legs + mounting kit



Box dimensions (inch)		L	W	н	Qty	Volume (ft3)	Gross weight (1b)	Net weight (в)	Packaging weight (1b)
Hopper bench 240	Box 1	94.5	13.0	10.5	1	7.42	143.76	134.88	8.88
Galvanized legs	Box 2	44.25	25.0	24.5	1	15.89	145.06	109.35	35.71
					total:	23.31	288.83	244,23	44,59
Hopper bench 240	Box 1	94.5	13.0	10.5	1	7.42	143.76	134.88	8.88
Powder coated legs	Box 2	44.25	25.0	24.5	1	15.89	82.45	46.74	35.71
					total:	23.31	226.21	181.62	44.59
Hopper bench 300	Box 1	118.0	13.0	16.5	1	9.53	159.84	148.15	11.68
Galvanized legs	Box 2	44.25	25.0	24.5	1	15.89	145.06	106.70	35.71
					total:	25.43	304,90	254.85	47.40
Hopper bench 300	Box 1	118.0	13.0	16.5	1	9.53	159.84	148.15	11.68
Powder coated legs	Box 2	44.25	25.0	24.5	1	15.89	82.45	46.74	35.71
					total:	25.43	242.29	194.89	47.40

Stabilizing support

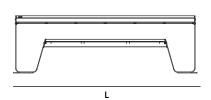
The stabilizing support is available in 1 dimensions When used freestanding







0.25







Stabilizing support box

The stabilizing support comes in 1 box

Box 3: Stabilizing support



		I		
			Dimensions (inch)	L
(°) ,	17.75	29.75	Hopper bench 240	95.5
\ /	17.75	Hopper bench 300	119.25	


Box dimensions (inch)		L	W	н	Qty	Volume (ft3)	Gross weight (Ib)	Net weight (њ)	Packaging weight (lb)
Stabilizing support Galvanized	Вох 3	24.5	12.25	2.25	1	0.35	37.04	36.16	0.88
Stabilizing support Powder coated	Вох 3	24.5	12.25	2.25	1	0.35	3704	36.16	0.88

Floor fastening

Hopper bench always comes with two anchoring holes per leg

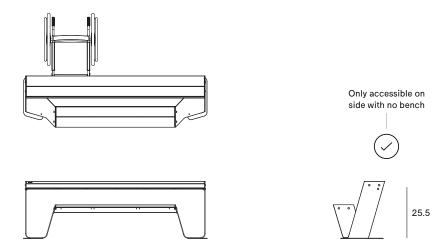
When used freestanding with no stabilizing supports

Mark the spots on the ground | Use the fixing media most suited to the type of ground on which you intend to install Hopper bench



Wheelchair accessibility dimensions

As specifications for wheelchair accessibility vary around the world, please review the dimensions below to ensure the measurements of each solution meet the specifications of your local requirements



Tabletop & bench



Iroko hardwood



Hellwood

Frame



Galvanized steel

Legs & stabilizing support



Black (RAL9005)



Earth



Beach beige (RAL1019)



Off white (RAL9002)







Reed green (RAL6013)



Copper brown (RAL8004)



Galvanized steel

Materials	Key facts	Thickness	Layer thickness	Density	In/outdoor	Water	UV color fastness	Flame retarding
		inch	micron					
Iroko tabletop & benches	Durability CLASS 1 Feels comfortable in all weather conditions Advisable to oil the wood	1.18	n.a.	37 à 43 lь/ft³	Outdoor & indoor	n.a.	Untreated wood turns grey after a while	/
Hellwood tabletop & benches	 Durability CLASS 1 Carries the PEFC™ label for durable forestry Feels comfortable in all weather conditions Advisable to oil the wood 	1.18	n.a.	37 lb/ft³	Outdoor & indoor	n.a.	Untreated wood turns grey after a while	/
Hot dip galvanized steel frame	Most durable method for protecting metal from rusting Protective layer Very long life span 100% recyclable Cradle to Cradle Certified™	0.07 - 0.23	50 - 100	0.47 10 ³ lb/ft ³	Outdoor & indoor	n.a.	Very good, galvanization will however become less shiny when used outdoors	NEN- EN13501- 1 A1 *
Hot dip galvanized steel legs	 Most durable method for protecting metal from rusting Protective layer Very long life span 100% recyclable Cradle to Cradle Certified™ 	0.31	50 - 100	0.47 10 ³ lb/ft ³	Outdoor & indoor	n.a.	Very good, galvanisation will however become less shiny when used outdoors	NEN- EN13501-1 A1 *
Structured powder coated aluminium tabletop, bench & legs	A technique of applying dry paint to a part Electrostatically charged and sprayed onto the object More scratch-resistant than non structured powder coating	0.39	50 - 100	0.17 10 ³ lb/ft ³	Outdoor & indoor	n.a.	Very good: color can fade to some extent when expo- sed to UV	NEN -EN13501- 1 A2-s1 **
Structured powder coated zinced steel stabilizing support	A technique of applying dry paint to a part Electrostatically charged and sprayed onto the object More scratch-resistant than non structured powder coating	0.39	50 - 100	0.17 10 ³ lb/ft ³	Outdoor & indoor	n.a.	Very good: color can fade to some extent when expo- sed to UV	NEN -EN13501- 1 A2-s1 **

NEN-EN13501-1 A2-sl

Satisfying the same criteria as class B for the SBI-test according to EN 13823. In addition, under conditions of a fully developed fire these products will not significantly contribute to the fire load and fire growth

Warranty

Our quality promise, made solid. Material based warranty.

Each material has unique properties, and the warranty covers issues specific to each. Steel should not rust, coatings should not peel, and wood should not rot. We have outlined the warranty coverage for all materials in our Warranty Chart for your convenience.

Based on our 30 years of expertise with wood, fabrics and metals, we now offer 5 to 15 years warranty.




GALVANIZED STEEL

Enjoy an impressive 15-year warranty on all galvanized steel parts. We proudly use this exceptional Cradle to Cradlecertified technique to protect steel from rusting, incorporating it into nearly all our designs.



COATED METALS, STAINLESS STEEL, WOOD AND SUNBRELLA

We offer a comprehensive 5-year warranty on all powder coated metal parts, stainless steel components, wooden parts, and Sunbrella fabrics. This extension ensures that all key materials of our products are covered



- 'Hopper' stands for 'Hop Picker', because the range is inspired by hop gardens, harvests and beer fests.
- The Hopper bench legs are cut out of an aluminium or metal sheet nearly without any loss of material.
- PEFC™ certified wood originates from sustainably managed forests.

Floor fastening

Hopper bench always has two anchoring holes per leg (ø 0.5 inch), to be fixed with bolts.



F.A.Q.

- Q: Do you need to oil the wood?
- A: Just like other types of wood, wood will gradually become rougher and start to turn grey as a consequence of exposure to the sun and rain. Small cracks and crevices can also appear as part of this process. We strongly advise everyone to treat the furniture with our Wood Protector. This 100% natural oil controls the moisture level within the wood, which makes the planks stay stable for longer, and the layer of oil also helps to prevent spilled liquids from being absorbed, so that stains tend to stay superficial. It is best to repeat this treatment at regular intervals.

Applications

Against a balustrade or against a wall.

Freestanding (anchored to the floor)





Maintenance

 Use Extremis multi cleaner, a 100% biodegradable detergent or common kitchen cleaning products. Avoid using aggressive products. These surfaces are best cleaned with a neutral cleaning product diluted in water.

GALVANIZED PARTS

· Clean with lukewarm water and a mild detergent or Extremis multi cleaner.

WOOD

- Clean regularly with mild detergent.
- Thorough cleaning with Extremis Wood Cleaner.
- Oil the wood with Extremis Wood Protector. We recommend oiling the wood at regular intervals depending from location and general weather conditions.
- In order to smoothen the surface again after a thorough cleaning, lightly sand your wood with 120 grit sanding paper or a sanding pad.

RECOMMENDED USE

For Extremis Wood protector:

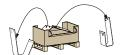
1L	0.5L			
7 to 10 wood care treatments for 240	3 to 5 wood care treatments for 240	100 - 150 ml for one Hopper bench 240		
3 to 5 wood care treatments for 300	2 to 4 wood care treatments for 300	150 - 250 ml for one Hopper bench 300		

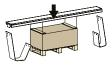
Important

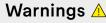
Use our packaging material for better support to attach the legs to the tabletop.

- 1. Leave the box on the pallet.
- 2 Remove the lid of the box
- 4. Put the lid back on the box.5. Put the tabletop on top of the box.
- 3. Take the legs out of the box.
- 6. Assemble the Hopper bench AA.









Genera

- Do not use any sharp tools to open the packaging.
- We strongly advise against using power tools.
- Tripping hazard, mind your step.Do not put out cigarettes on the table.
- Not grafitti proof.
- Do not leave children unattended whilst playing on the table.
- To avoid danger of suffocation, keep plastic bags away from babies and children.
- Colors can differ over years and from batch to batch.

Product

- Do not drag the table, but carry it with minimum 2 people.
- Anchoring the product has to be done by qualified people.
- For anchoring: use suitable bolts or screws from a specialized store depending on the material your terrace is made of.
- The packaging material of the legs must stay intact, you need it to attach the legs to the tabletop.
- 240 cm: max. 5 people or 881 lb per bench 300 cm: max. 6 people or 1058 lb per bench.
- Rugularly clean the flat surface of the legs.
- Always fix Hopper bench to the ground when you

- are not using the stabilizing supports
- The table allows you to sit on the tabletop.

Wood

- When delivered, the wood is untreated.
- Wood is a natural material and its look is different for every slat, plank and tree.
- Wood will gradually become rougher and start to turn grey as a consequence of exposure to the sun and rain. We recommend oiling the wood at regular intervals depending from location and general weather conditions.
- Clean regularly with mild detergent. Never use a high pressure cleaner as this will roughen the wood's smooth surface and irreparably damage the wood's fiber.
- · Thorough cleaning with Extremis Wood Cleaner.
- We strongly recommend that you treat your wood with wood protector to protect it from stains - small cracks and crevices can also appear as part of this process. We strongly advise everyone to treat the furniture with our Wood Protector.

Galvanized steel

- Galvanization will become less shiny when used outdoors.
- Flame retarding NEN-EN13501-1 A1 Class A1

- products will not contribute to fire in any stage, including fully developed fire. For this reason, they are assumed to be capable of satisfying all requirements of all lower classes as well.
- Possible impurities in the immersion tank can cause black marks during galvanization, which are intrinsic to this industrial finishing technique.
- White marks on this zinc layer are also intrinsic to this procedure and will disappear when the furniture is put outdoors.
- This industrial finishing technique may result in a rougher surface. This is intrinsic to the process.

Powder coating

- White powder coating requires more maintenance.
- Do not use abrasive scouring powders or scourers as they will scratch the surface.
- Color can fade to some extent when exposed to UV.
- Flame retarding NEN-EN13501-1 A2-sl -Satisfying the same criteria as Class B for the SBI-test according to EN13823. In addition, under conditions of a fully developed fire these products will nog significantly contribute to the fire load and fire growth.
- Dark colors can get very hot in sunny weather.

The content of this document, in particular the mentioned models, is protected by copyrights and/or design rights. The present document and its content is communicated to you for information purposes only. Any partial or total reproduction or any other use without our prior written permission is strictly prohibited. This technical sheet remains subject to possible changes. All dimensions are in **inch**, unless mentioned otherwise. Extremis is not responsible for the errors in the documentation of products. All measurements are approximate and are provided for informational purposes only.

Tech sheet