Inumbra

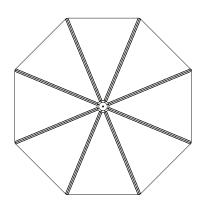
extremis[®]

© Design by Dirk Wynants for Extremis, 2002



Dimensions

The Inumbra is available in two dimensions

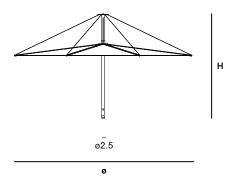


Box dimensions

The Inumbra comes in 1 box

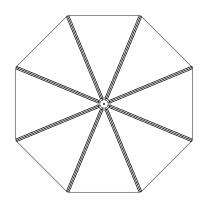
Box 1: Inumbra + cover

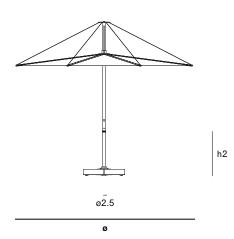




Dimensions (inch)	Ø	Н
Inumbra medium	137.75	79.75
Inumbra large	157.5	86.0

Box dimensions (inch)		L	W	н	Qty	Volume (ft3)	Gross weight (њ)	Net weight (в)	Packaging weight (lb)
Inumbra medium	Box 1	89.0	10.25	10.25	1	5.30	74.52	66.58	7.94
Inumbra large	Box 1	89.0	10.25	10.25	1	5.30	83.78	77.60	6.17

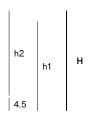






Dimensions (inch)	Н	h1	h2
Concrete base low	30.75	28.0	26.5
Concrete base high	34.75	32.0	30.5





ø2.5	
30.0	

Dimensions (inch)	ø	Н	h1	h2
Medium with concrete base low	137.75	107.75	76.0	28.0
Large with concrete base low	157.5	114.0	80.0	28.0
Medium with concrete base high	137.75	111.73	80.0	32.0
Large with concrete base high	157.5	118.0	84.0	32.0

Box dimensions

The concrete base comes in 3 boxes

Box 2: Concrete block (x1)





Н

h1

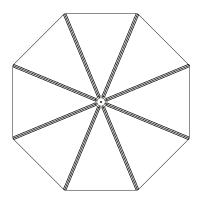


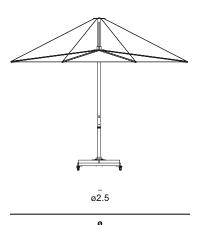
Box 4: Parasol base (floor fastening)

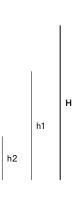


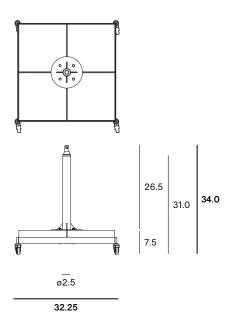
Box dimensions (inch)		L	W	н	Qty	Volume (ft3)	Gross weight (1b)	Net weight (њ)	Packaging weight (в)
Concrete base low	Box 2	14.75	14.75	4.0	4	2.12	264.55	251.33	13.23
	Вох 3	28.25	12.25	5.0	1	1.06	15.87	14.33	1.54
	Box 4	30.75	15.5	13.0	1	3.53	16.31	11.02	5.29
					Total:	6.71	296.73	276.68	20.06
Concrete base high	Box 2	14.75	14.75	4.0	4	2.12	264.55	251.33	13.23
	Вох 3	28.25	12.25	5.0	1	1.06	15.87	14.33	1.54
	Box 4	30.75	15.5	13.0	1	3.53	16.76	11.46	5.29
					Total:	6.71	297.18	277.12	20.06

With concrete wheel base









Dimensions (inch)	Ø	Н	h1	h2
Medium with concrete wheel base	137.75	111.0	79.0	31.0
Large with concrete wheel base	157.5	117.25	85.5	31.0

Box dimensions

The concrete wheel base comes in 3 boxes

Box 2: Concrete block (x1)



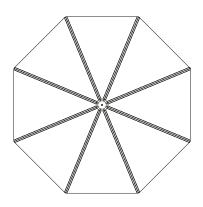


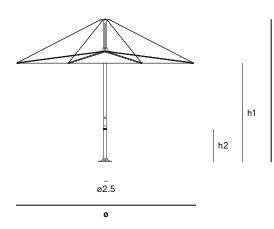


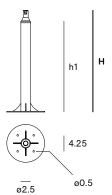




Box dimensions (inch)		L	W	н	Qty	Volume (ft3)	Gross weight (вы)	Net weight (њ)	Packaging weight (Ib)
Concrete wheel base	Box 2	14.75	14.75	4.0	4	2.12	264.55	251.33	13.23
	Box 4	30.75	15.5	13.0	1	3.53	16.25	11.0	5.25
	Box 5	33.5	33.5	6.0	1	3.88	49.5	46.25	3.0
					Total:	9.53	330.3	308.58	21.48







9.75

Dimensions (inch)	Н	h1
Floor fastening low	26.5	23.5
Floor fastening high	30.5	27.5

Dimensions (inch)	Ø	Н	h1	h2
Medium with floor fastening low	137.75	103.5	71.5	23.5
Large with floor fastening low	157.5	109.75	75.75	23.5
Medium with floor fastening high	137.75	107.25	75.5	27.5
Large with floor fastening high	157.5	113.5	79.5	27.5

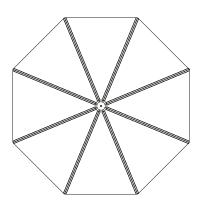
Box dimensions

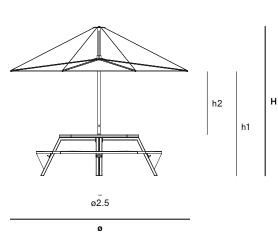
The floor fastening comes in 1 box

Box 4: Parasol base (floor fastening)



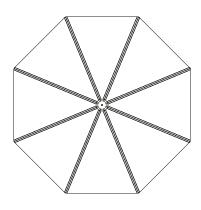
Box dimensions (inch)		L	W	Н	Qty	Volume (ft3)	Gross weight (њ)	Net weight (њ)	Packaging weight (lb)
Floor fastening low	Box 4	30.75	15.5	13.0	1	3.53	16.31	11.02	5.29
Floor fastening high	Box 4	30.75	15.5	13.0	1	3.53	16.76	11.46	5.29

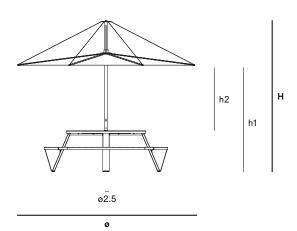




Dimensions (inch)	Ø	Н	h1	h2	
Medium with Gargantua	137.75	107.75	76.0	46.5	
Large with Gargantua	157.5	114.25	80.25	47.5	

With Pantagruel picnic





Dimensions (inch)	Ø	Н	h1	h2
Medium with Pantagruel picnic	137.75	109.0	77.25	47.75
Large with Pantagruel picnic	157.5	115.5	78.25	48.75

Pole (Medium) & parasol bases Fabric White Pole (Large) Stainless steel 316 Black (RAL9005) Structured powder coating Beach beige (RAL1019) Structured powder coating Off white (RAL9002) Structured powder coating

Materials	Key facts	Thickness	Layer thickness	Density	In/outdoor	Water	UV color fastness	Flame retarding
		inch	micron					
High-tech polyester fabric	High UV resistance and ultra strong Low weight / high tear strength Long-term appearance	0.01	n.a.	8.81 oz/ft³	Outdoor	The fa- bric has a water column of 350 mm (EN 20811)	7/8 (ISO 105-B02)	/
Stainless steel parasol foot	High rust resistance Periodical maintenance required	0.07 - 0.19	n.a.	0.50 10 ³ lb/ft ³	Outdoor	n.a.	Very good	NEN- EN13501-1 A1 *
Structured powder coated stainless steel pole (Large only)	Easy to clean Stainless steel (for protection against rust), then powder coated More scratch-resistant then non structured powder coated	0.08	80	0.50 10 ³ lb/ft ³	Outdoor	n.a.	Very good: color can fade to some extent when expo- sed to UV	NEN- EN13501-1 A1 *
Concrete base	Made under high pressure Matt and porous	3.93	n.a.	0.13 10 ³ lb/ft ³	Outdoor	n.a.	Very good	NEN- EN13501-1 A1 *
Hot dip galvanized steel base for concrete (wheel) base	Most durable method for protecting metal from rusting Protective layer Very long life span 100% recyclable Cradle to Cradle Certified™	0.07 - 0.39	50 - 100	0.47 10 ³ lb/ft ³	Outdoor	n.a.	Very good, gal- vanization will however become less shiny when used outdoors	NEN- EN13501-1 A1 *
Cover	100% polyester Polyuréthane coating Breathable, so not 100% waterproof	0.01	n.a.	8.46 oz/ft²	Outdoor	Water repellent & bre- athable	6-8/8 (ISO 105- B02)	/

NEN-EN13501-1 A1

Class A1 products will not contribute to fire in any stage, including fully developed fire. For this reason, they are assumed to be capable of satisfying all requirements of all lower classes as well.

Warranty

Our quality promise, made solid. Material based warranty.

Each material has unique properties, and the warranty covers issues specific to each. Steel should not rust, coatings should not peel, and wood should not rot. We have outlined the warranty coverage for all materials in our Warranty Chart for your convenience.

Based on our 30 years of expertise with wood, fabrics and metals, we now offer 5 to 15 years warranty.




GALVANIZED STEEL

Enjoy an impressive 15-year warranty on all galvanized steel parts. We proudly use this exceptional Cradle to Cradlecertified technique to protect steel from rusting, incorporating it into nearly all our designs.



COATED METALS, STAINLESS STEEL, WOOD AND SUNBRELLA

We offer a comprehensive 5-year warranty on all powder coated metal parts, stainless steel components, wooden parts, and Sunbrella fabrics. This extension ensures that all key materials of our products are covered.



- The diameter of the pole is is ø2.5 inch.
- The parasol cover is included.
- Inumbra combines perfectly with Gargantua or Pantagruel.



F.A.Q.

Q: Is the fabric 100% waterproof?

- A: With light rain you stay easily seated under the parasol. The fabric is slightly slanted in opened position. With heavy rain, the canvas lets through only a little bit of water. This is typical for the fabric and necessary, because the fabric should be able to ventilate.
- Q: Can you remove the fabric for washing?
- A: We do not advise this but it is possible. In the first place, you should close the parasol when you do not use it and protect it with its cover. This protects the parasol from getting dirty.

O: How resistant is the parasol?

A: Tests in a windtunnel have shown that the shade withstands wind speeds up to 46 mph. Still, we strongly advise to take of the fabric sooner (from 31 mph is the rule of thumb).

Q: Do you need to use a parasol cover?

A: The cover is needed to protect and fix the parasol when not in use. Protect your parasol from polluted rain, bird droppings, dust and heavy winds to avoid marks or stains on the parasol fabric.

Maintenance

- PARASOL FABRIC Shake or brush off loose dirt immediately.
- Spray Extremis Multi Cleaner.
- Use a soft brush and make circular movements.
- Let the suds soak in for a moment.
- Rinse thoroughly to remove all soap residue.
- Simply allow to dry.

STAINLESS STEEL

Clean regularly with a dry cloth and some stainless steel cleaner.

POWDER COATED PARTS

Use Extremis multi cleaner, a 100% biodegradable detergent or common kitchen cleaning products. Avoid using aggressive products. These surfaces are best cleaned with a neutral cleaning product diluted in water.

Floor fastening

Inumbra comes with an optional floor anchoring set and an assembly for permanent fixation into a concrete foundation.

Warnings A

- **General** Do not use any sharp tools to open the packaging.
- We strongly advise against using power tools. Tripping hazard, mind your step.
- Do not put out cigarettes on the parasol.
- Not grafitti proof.
- To avoid danger of suffocation, keep plastic bags away from babies and children
- Colors can differ over years and from batch to batch.

Product

- Do not leave the parasol unattended when opened.
- Anchoring the product has to be done by qualified
- For anchoring: use suitable bolts or screws from a specialized store depending on the material your terrace is made of.
- There is a 5mm gap between the parasol tube and the tube installed on the concrete base in order to ensure a proper fixation. As a result, the parasol will not be able to loosen by movement.
- If you hear the cables whistling due to heavy wind or if you are not using the parasol, close it and use the cover to avoid the parasol from opening or getting dirty.
- For ventilation purposes, the cover is not 100% waterproof.
- Ask for assistance when closing the parasol in strong winds. Opposite the wind's direction, at least one person needs to guide the parasol's

- spines downwards in order to avoid the parasol from blowing open fiercely halfway down.
- Store the parasol when not used for a long time as follows: vertically, completely dry and in a dry environment.
- Do not leave closed if not completely dry. Do not leave the parasol closed for a long time when the parasol fabric is still damp or wet.
- The fabric can be removed for washing but we do not advise this. In the first place, you should close the parasol when you do not use it and protect it with its cover. This protects the parasol from getting dirty.
- Tests in a wind tunnel have shown that the parasol withstands wind speeds up to 46 mph (when anchored to the floor). Still, it is best to close it sooner (from 31 mph is the rule of thumb).

High-tech polyester

- Shake or brush off loose dirt immediately.
- Do not use any aggressive detergents as they will remove the protective coating of the fabric.
- We strongly advise you not to use a high-pressure hose for cleaning.

Stainless steel

- Very good UV color fastness.
- Flame retarding: NEN-EN13501-1 A1 Class A1 products will not contribute to fire in any stage, including fully developed fire. For this reason, they are assumed to be capable of satisfying all

- requirements of all lower classes as well.
- Watch out, stainless steel isn't entirely rustproof! Be sure to avoid contact with iron objects. If it does show signs of rust, clean with rust remover as quickly as possible.

Powder coating

- White powder coating requires more maintenance.
- Do not use abrasive scouring powders or scourers as they will scratch the surface.
- Color can fade to some extent when exposed to UV.
- Flame retarding NEN-EN13501-1 A2-sl Satisfying the same criteria as Class B for the SBI-test according to EN13823. In addition, under conditions of a fully developed fire these products. will nog significantly contribute to the fire load and fire growth.
- Dark colors can get very hot in sunny weather.

- Matt and porous.
- Very good UV color fastness
- Flame retarding: NEN-EN13501-1 A1 Class A1 products will not contribute to fire in any stage, including fully developed fire. For this reason, they are assumed to be capable of satisfying all requirements of all lower classes as well.

The content of this document, in particular the mentioned models, is protected by copyrights and/or design rights. The present document and its content is communicated to you for information purposes only. Any partial or total reproduction or any other use without our prior written permission is strictly prohibited. This technical sheet remains subject to possible changes. All dimensions are in inch, unless mentioned otherwise. Extremis is not responsible for the errors in the documentation of products. All measurements are approximate and are provided for informational purposes only