Tiki table

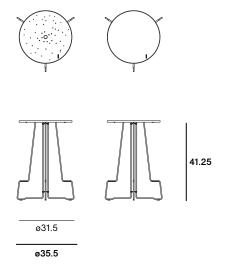
© Design by Dirk Wynants for Extremis, 2020

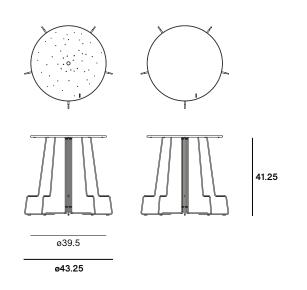
extremis[®]



Dimensions

The Tiki table small is available with 2 different tabletops (Standard tabletop with drainage & parasol hole / Solid tabletop)





The Tiki table large is available with 2 different tabletops

(Standard tabletop with drainage & parasol hole / Solid tabletop)

Box dimensions

The Tiki table comes in 2 boxes

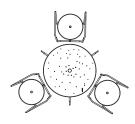


<u>Box 2</u>: legs

Box dimensions (inch)		L	w	н	Qty	Volume (ft3)	Gross weight (Ib)	Net weight (њ)	Packaging weight (њ)
Tiki table small	Box 1	29.25	29.25	2.25	1	1.06	19.84	15.43	4.41
	Box 2	43	20.47	6.75	1	3.53	23.15	17.64	5.51
					Total:	4.59	42.99	33.07	9.92
Tiki table large	Box 1	41	41	2.25	1	2.12	37.92	29.76	8.16
	Box 2	43	25.75	10	1	6.36	38.14	13.97	6.17
					Total:	8.48	76.06	43.73	14.33

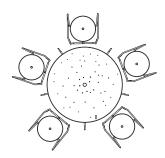
How to combine Tiki table

The Tiki table small can be combined with 3 Tiki bar stools





The Tiki table large can be combined with 5 Tiki bar stools





Tiki table trolley

The Tiki table trolley is available in 1 dimension

Box dimensions

The Tiki table trolley comes in 1 box

<u>Box 3</u>: Tubes (2x)


Box 4: Floor plate + top plate

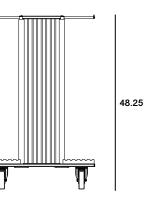


Box 5: Wheels



T





30.25

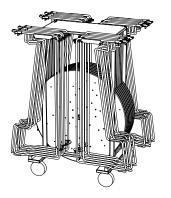
~~~		
]		
	29.5	

Ĩ

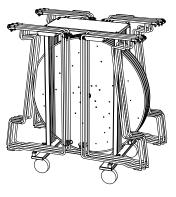
Box dimensions (inch)		L	w	н	Qty	Volume (ft3)	Gross weight (Ib)	Net weight (њ)	Packaging weight (Ib)
Tiki table Trolley	Box 3	43.0	6.5	4.5	2	7.42	12.13	11.02	1.10
	Box 4	28.0	30.25	3.5	1	1.77	35.27	33.07	2.20
	Box 5	11.75	7.75	6.75	1	0.35	5.51	4.41	1.10
						9.54	52.91	48.50	4.40

## How to combine Tiki table with the Tiki table trolley

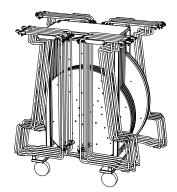
Tiki table trolley + 8 x small Tiki table



Tiki table trolley + 4 x large Tiki table



Tiki table trolley + 4 x smal Tiki table + 2 x large Tiki table




### Tabletop & legs



### Tiki table trolley

Galvanized steel





Materials	Key facts	Thickness	Layer thickness	Density	In/outdoor	Water	UV color fastness	Flame retarding
		inch	micron					
Structured power coated ZnAIMg steel tabletop	<ul> <li>A technique of applying dry paint to a part</li> <li>Electrostatically charged and sprayed onto the object</li> <li>More scratch-resistant than non structured powder coated</li> </ul>	0.06	60	0.47 10 ³ lb/ft ³	Outdoor & indoor	n.a.	Very good: color can fade to some extent when expo- sed to UV	NEN-EN 13501-1 A2-s1
Structured powder coated zinced steel legs	<ul> <li>Easy to clean</li> <li>Cold galvanised, then powdercoated</li> <li>More scratch-resistant than non structured powder coating</li> </ul>	0.47	100	0.47 10 ³ lb/ft ³	Outdoor & indoor	n.a.	Very good: color can fade to some extent when expo- sed to UV	NEN-EN 13501-1 A1
Stainless steel footrest	<ul><li>High rust resistance</li><li>Periodical maintenance required</li></ul>	0.50	n.a.	0.50 10 ³ kg/m ³	Outdoor & indoor	n.a.	No effect	NEN- -EN13501- 1 A1 *
Hot dip galvanized steel tubes & plates (Trolley)	<ul> <li>Most durable method for protecting metal from rusting</li> <li>Protective layer</li> <li>Very long life span</li> <li>100% recyclable</li> <li>Cradle to Cradle Certified[™]</li> </ul>	0.01	n.a.	9,53 oz/tt²	Outdoor & indoor	The fa- bric has a water column of 350 mm (EN 20811)	7/8 (ISO 105-B02)	/

NEN-EN13501-1 A1

Class A1 products will not contribute to fire in any stage, including fully developed fire. For this reason, they are assumed to be capable of satisfying all requirements of all lower classes as well.

<u>NEN-EN13501-1 A2-sl</u>

Satisfying the same criteria as class B for the SBI-test according to EN 13823. In addition, under conditions of a fully developed fire these products will not significantly contribute to the fire load and fire growth


### Warranty

Our quality promise, made solid. Material based warranty.

Each material has unique properties, and the warranty covers issues specific to each. Steel should not rust, coatings should not peel, and wood should not rot. We have outlined the warranty coverage for all materials in our Warranty Chart for your convenience.

Based on our 30 years of expertise with wood, fabrics and metals, we now offer 5 to 15 years warranty.





## Good to know

- Transparant fine lines, to give bars, restaurants, etc., a tidy, sleek look with its minimal impact.
- Footrest with great freedom of movement.
- Water drainage holes in the standard tabletop. Easy to fold and store
- The perfect combination with Tiki bar stools.





large version

with Tiki bar stools

small version with Tiki bar stools

Tiki Table Trolley for storage. 8 small Tiki tables 4 large Tiki tables 4 small and 2 large Tiki tables

•



### Maintenance

### POWDER COATED PARTS

Use Extremis multi cleaner, a 100% biodegradable detergent or common kitchen cleaning products. Avoid using aggressive products. These surfaces are best cleaned with a neutral cleaning product diluted in water.

### GALVANIZED PARTS

Clean with lukewarm water and a mild detergent or Extremis multi cleaner.

## F.A.Q.

- *Q: Is the Tiki table weatherproof?*
- A: Yes, the tabletop and legs of the Tiki table are made of durable, UV- & waterproof materials. The hole in the tabletop makes sure the water can evacuate easily.

## Warnings \Lambda

### General

- Do not use any sharp tools to open the packaging. .
- We strongly advise against using power tools.
- Tripping hazard, mind your step Do not put out cigarettes on the table.
- Not grafitti proof.
- Do not leave children unattended whilst playing on the table.
- To avoid danger of suffocation, keep plastic bags away from babies and children
- Colors can differ over years and from batch to • batch.

### Product

- Do not drag the table, but carry it with minimum 2 people.
- Regularly clean the flat surface of tabletop. •

### Powder coating

- White powder coating requires more maintenance. Do not use abrasive scouring powders or scourers
- as they will scratch the surface. Color can fade to some extent when exposed to UV. Flame retarding - NEN-EN13501-1 A2-sl -
- Satisfying the same criteria as Class B for the SBI-test according to EN13823. In addition, under conditions of a fully developed fire these products will nog significantly contribute to the fire load and fire growth.
- Dark colors can get very hot in sunny weather.

### Galvanized steel

- Galvanization will become less shiny when used outdoors.
- Flame retarding NEN-EN13501-1 A1 Class A1 products will not contribute to fire in any stage,

including fully developed fire. For this reason, they are assumed to be capable of satisfying all requirements of all lower classes as well.

- Possible impurities in the immersion tank can cause black marks during galvanization, which are intrinsic to this industrial finishing technique.
- White marks on this zinc layer are also intrinsic to this procedure and will disappear when the furniture is put outdoors.
- This industrial finishing technique may result in a rougher surface. This is intrinsic to the process

The content of this document, in particular the mentioned models, is protected by copyrights and/or design rights. The present document and its content is communicated to you for information purposes only. Any partial or total reproduction or any other use without our prior written permission is strictly prohibited. This technical sheet remains subject to possible changes. All dimensions are in inch, unless mentioned otherwise. Extremis is not responsible for the errors in the documentation of products. All measurements are approximate and are provided for informational purposes only

Tech sheet 20250519