Hopper picnic AA

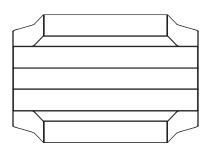
extremis[®]

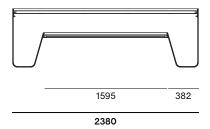
© Design by Dirk Wynants for Extremis, 2019





Dimensions

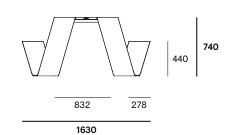
The Hopper picnic AA is available in 3 lengths











Box dimensions

The Hopper picnic AA comes in 3 boxes

Box 1: Tabletop



Box 2: benches



Box 3: Legs + mounting kit



							Gross	Net	Packaging
Box dimensions (mm)		L	W	Н	Qty	Volume (m3)	weight (kg)	weight (kg)	weight (kg)
Hopper picnic AA 240	Box 1	2470	870	150	1	0,32	51,00	45,00	6,00
	Box 2	1650	320	255	1	0,13	40,00	35,00	5,00
	Box 3	1125	635	625	1	0,45	58,60	42,40	16,20
					total:	0,90	149,60	122,40	27,20
Hopper picnic AA 300	Box 1	3040	870	150	1	0,40	54,00	47,00	7,00
	Box 2	2420	320	255	1	0,20	44,00	38,00	6,00
	Box 3	1125	635	625	1	0,45	58,60	42,40	16,20
					total:	1,05	156,60	127,40	29,20
Hopper picnic AA 360	Box 1	3735	870	150	1	0,49	66,00	58,00	8,00
	Box 2	3020	320	255	1	0,25	53,00	46,00	7,00
	Вох 3	1125	635	625	1	0,45	58,60	42,40	16,20
					total:	1,19	177,60	146,40	31,20

Backrest

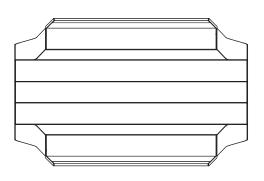
The backrest is available in 3 lengths

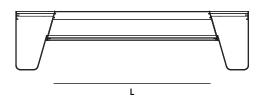
Backrest box

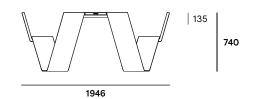
The backrests comes in 1 box

Box 5: Profile + supports









Dimensions (mm)	L
Backrest for 240	1393
Backrest for 300	1993
Backrest for 360	2595

Box dimensions (mm)		L	W	н	Qty	Volume (m3)	Gross weight (kg)	Net weight (kg)	Packaging weight (kg)
Backrest for 240	Box 5	1500	150	100	1	0,02	4,50	4,00	0,50
Backrest for 300	Box 5	2100	150	100	1	0,03	5,25	4,50	0,75
Backrest for 360	Box 5	2700	150	100	1	0,04	6,00	5,00	1,00

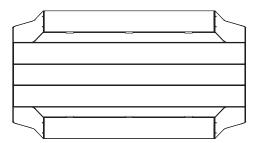
Cushion

The cushions are available in 3 lengths

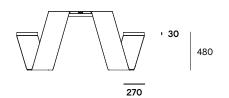
Cushion bag

The cushions come in 1 plastic bag

Bag 1: cushion







Dimensions (mm)	L
Cushion for 240	1570
Cushion for 300	2170
Cushion for 360	2770

Box dimensions (mm)		L	W	н	Qty	Volume (m3)	Gross weight (kg)	Net weight (kg)	Packaging weight (kg)
Cushion for 240	Bag 1	1570	270	30	1	0,01	1,60	1,60	0,00
Cushion for 300	Bag 1	2170	270	30	1	0,02	2,00	2,00	0,00
Cushion for 360	Bag 1	2770	270	30	1	0,02	2,40	2,40	0,00

Tabletop, benches, legs & backrest Sunbrella® cushions

Copper brown (RAL8004)





Materials	Key facts	Thickness	Layer thickness	Density	In/outdoor	Water	UV color fastness	Flame retarding
		mm	micron					
Structured powder coated aluminium tabletop, bench, legs & backrest	 A technique of applying dry paint to a part Electrostatically charged and sprayed onto the object More scratch-resistant than non structured powder coating 	8	50 - 100	2,70 10 ³ kg/m ³	Outdoor & indoor	n.a.	Very good: color can fade to some extent when expo- sed to UV	NEN -EN13501- 1 A2-s1 **
Sunbrella® cushions	100% Sunbrella Acrylic Best outdoor fabric available for making cushions Dirt repellent Not waterproof, store inside! Machine washable at max. 30°C. Ironing restores the protective layer	0,50	n.a.	260 g/m²	Outdoor & indoor	The fa- bric has a water column of 350 mm (EN 20811)	7/8 (ISO 105-B02)	/

Rust Sunbrella Heritage

Warranty

Our quality promise, made solid. Material based warranty.

Each material has unique properties, and the warranty covers issues specific to each. Steel should not rust, coatings should not peel, and wood should not rot. We have outlined the warranty coverage for all materials in our Warranty Chart for your convenience.

Based on our 30 years of expertise with wood, fabrics and metals, we now offer 5 to 15 years warranty.




GALVANIZED STEEL

Enjoy an impressive 15-year warranty on all galvanized steel parts. We proudly use this exceptional Cradle to Cradlecertified technique to protect steel from rusting, incorporating it into nearly all our designs.



COATED METALS, STAINLESS STEEL, WOOD AND SUNBRELLA

We offer a comprehensive 5-year warranty on all powder coated metal parts, stainless steel components, wooden parts, and Sunbrella fabrics. This extension ensures that all key materials of our products are covered



Use Extremis multi cleaner, a 100% biodegradable detergent or common kitchen

It's also possible to put the cushion in a washing machine (max 40°C). Follow the

If the cushion has metal brackets, we recommend turning the cover inside out first to avoid damaging the washing machine. In this case, leave the zipper open

cleaning products. Avoid using aggressive products. These surfaces are best

cleaned with a neutral cleaning product diluted in water.

Shake or brush off loose dirt immediately. Spray Extremis Multi Cleaner.

Let the suds soak in for a moment. Rinse thoroughly to remove all soap residue.

cleaning instruction on the label.

Use a soft brush and make circular movements.

- 'Hopper' stands for 'Hop Picker', because the range is inspired by hop gardens, harvests and beer fests.
- The Hopper picnic legs are cut out of an aluminium or metal sheet nearly without any loss of material.

Floor fastening

Hopper picnic AA has an optional floor fastening set (ø 9mm), four stainless steel plates to bed fixed with bolts.



Maintenance

SUNBRELLA

about 10 cm.

Simply allow to dry.

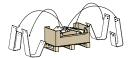
POWDER COATED PARTS

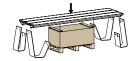
Important

Use our packaging material for better support to attach the legs to the tabletop.

- 1. Leave the box on the pallet.
- 4. Put the lid back on the box.
- 2. Remove the lid of the box.
- 5. Put the tabletop on top of the box.
- 3. Take the legs out of the box.
- 6. Assemble the Hopper picnic AA.







Warnings A

<u>General</u>

- Do not use any sharp tools to open the packaging.
- We strongly advise against using power tools.
- Tripping hazard, mind your step.
- Do not put out cigarettes on the table.
- Not grafitti proof.
- Do not leave children unattended whilst playing on the table.
- To avoid danger of suffocation, keep plastic bags away from babies and children.
- Colors can differ over years and from batch to

Product

Do not drag the table, but carry it with minimum 2 people.

- · The packaging material of the legs must stay intact, you need it to attach the legs to the tabletop.
- 240 cm: max. 5 people or 400 kg per bench 300 cm: max. 6 people or 480 kg per bench - 360 cm: max. 7 people or 560 kg per bench.
- · Regularly clean the flat surface of the legs.

Powder coating

- White powder coating requires more maintenance.
- Do not use abrasive scouring powders or scourers as they will scratch the surface.
- Color can fade to some extent when exposed to UV.
- Flame retarding NEN-EN13501-1 A2-sl -Satisfying the same criteria as Class B for the SBI-test according to EN13823. In addition, under conditions of a fully developed fire these products
- will nog significantly contribute to the fire load and fire arowth.
- Dark colors can get very hot in sunny weather.

Sunbrella

- Not waterproof, store inside!
- Shake or brush off loose dirt immediately.
- UV color fasteness: 7/8 (ISO 105-B02).

The content of this document, in particular the mentioned models, is protected by copyrights and/or design rights. The present document and its content is communicated to you for information purposes only. Any partial or total reproduction or any other use without our prior written permission is strictly prohibited. This technical sheet remains subject to possible changes. All dimensions are in mm, unless mentioned otherwise. Extremis is not responsible for the errors in the documentation of products. All measurements are approximate and are provided for informational purposes only

Tech sheet