Hopper picnic

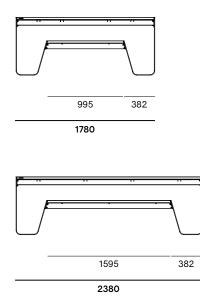
extremis[®]

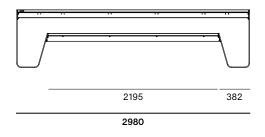
© Design by Dirk Wynants for Extremis, 2010

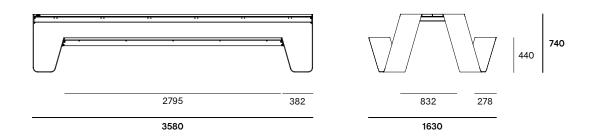


Dimensions

The Hopper picnic is available in 4 lengths







Hopper picnic - Factsheet

Box dimensions

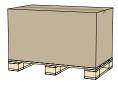
The Hopper picnic comes in 3 boxes

<u>Box 1</u>: Tabletop



<u>Box 2</u>: benches

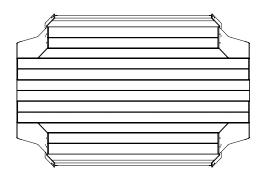
<u>Box 3</u>: Legs + mounting kit



Box dimensions (mm)		L	w	н	Qty	Volume (m3)	Gross weight (kg)	Net weight (kg)	Packaging weight (kg)
Hopper picnic 180	Box 1	2000	870	150	1	0,26	52,40	47,40	5,00
Galvanized	Box 2	1000	320	255	1	0,08	28,40	25,60	2,80
	Box 3	1125	635	625	1	0,45	113,60	96,00	17,60
					Total:	0,79	194,40	169,00	25,40
Hopper picnic 180	Box 1	2000	870	150	1	0,26	52,40	47,40	5,00
Powder coated	Box 2	1000	320	255	1	0,08	28,40	25,60	2,80
	Box 3	1125	635	625	1	0,45	58,60	42,40	16,20
					Total:	0,79	139,40	115,60	24,00
Hopper picnic 240	Box 1	2470	870	150	1	0,32	68,40	62,20	6,20
Galvanized	Box 2	1650	320	255	1	0,13	44,00	41,60	2,40
	Box 3	1125	635	625	1	0,45	113,60	96,00	17,60
					Total:	0,90	226,00	199,80	26,20
Hopper picnic 240	Box 1	2470	870	150	1	0,32	68,40	62,20	6,20
Powder coated	Box 2	1650	320	255	1	0,13	44,00	41,60	2,40
	Box 3	1125	635	625	1	0,45	58,60	42,40	16,20
					Total:	0,90	171,00	146,20	24,80
Hopper picnic 300	Box 1	3040	870	150	1	0,40	82,60	74,40	8,20
Galvanized	Box 2	2420	320	255	1	0,20	58,00	53,60	4,40
	Box 3	1125	635	625	1	0,45	113,60	96,00	17,60
					Total:	1,05	254,20	224,00	30,20
Hopper picnic 300	Box 1	3040	870	150	1	0,40	82,60	74,40	8,20
Powder coated	Box 2	2420	320	255	1	0,20	58,00	53,60	4,40
	Box 3	1125	635	625	1	0,45	58,60	42,40	16,20
					Total:	1,05	199,20	170,40	28,60
Hopper picnic 360	Box 1	3735	870	150	1	0,49	96,40	87,00	9,40
Galvanized	Box 2	3020	320	255	1	0,25	75,80	71,40	4,40
	Box 3	1125	635	625	1	0,45	113,60	96,00	17,60
					Total:	1,19	285,80	254,40	31,40
Hopper picnic 360	Box 1	3735	870	150	1	0,49	96,40	87,00	9,40
Powder coated	Box 2	3020	320	255	1	0,25	75,80	71,40	4,40
	Box 3	1125	635	625	1	0,45	58,60	42,40	16,20
					Total:	1,19	230,80	200,80	30,00

Backrest

The backrest is available in 4 lengths



L



The backrests comes in 2 boxes

Box 4: support (2x)



<u>Box 5</u>: Wooden plank

The second secon

| 135

740



Box dimensions (mm)		L	w	н	Qty	Volume (m3)	Gross weight (kg)	Net weight (kg)	Packaging weight (kg)
Backrest for 180	Box 4	530	265	50	1	0,01	4,60	4,00	0,60
Galvanized	Box 5	900	165	55	1	0,01	3,40	3,00	0,40
					Total:	0,02	8,00	7,00	1,00
Backrest for 180	Box 4	530	265	50	1	0,01	2,20	1,60	0,60
Powder coated	Box 5	900	165	55	1	0,01	3,40	3,00	0,40
					Total:	0,02	5,60	4,60	1,00
Backrest for 240	Box 4	530	265	50	1	0,01	4,60	4,00	0,60
Galvanized	Box 5	1500	165	55	1	0,01	5,60	5,20	0,40
					Total:	0,02	10,20	9,20	1,00
Backrest for 240	Box 4	530	265	50	1	0,01	2,20	1,60	0,60
Powder coated	Box 5	1500	165	55	1	0,01	5,60	5,20	0,40
					Total:	0,02	7,80	6,80	1,00
Backrest for 300	Box 4	530	265	50	1	0,01	4,60	4,00	0,60
Galvanized	Box 5	2100	165	55	1	0,02	7,70	7,00	0,70
					Total:	0,03	12,30	11,00	1,30
Backrest for 300	Box 4	530	265	50	1	0,01	2,20	1,60	0,60
Powder coated	Box 5	2100	165	55	1	0,02	7,70	7,00	0,70
					Total:	0,01	9,90	8,60	1,30
Backrest for 360	Box 4	530	265	50	1	0,01	4,60	4,00	0,60
Galvanized	Box 5	2700	165	55	1	0,02	10,80	10,20	0,60
					Total:	0,03	15,40	14,20	1,20
Backrest for 360	Box 4	530	265	50	1	0,01	2,20	1,60	0,60
Powder coated	Box 5	2700	165	55	1	0,02	10,80	10,20	0,60
					Total:	0,03	13,00	11,80	1,20

1946

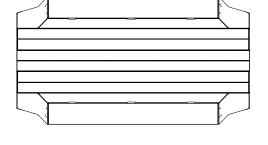
Cushion

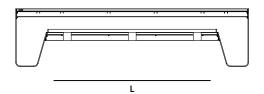
The cushions are available in 4 lengths

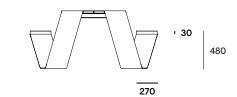
Cushion bag

The cushions come in 1 plastic bag

Bag 1: cushion







Dimensions (mm)	L
Cushion for 180	970
Cushion for 240	1570
Cushion for 300	2170
Cushion for 360	2770

Box dimensions (mm)		L	W	н	Qty	Volume (m3)	Gross weight (kg)	Net weight (kg)	Packaging weight (kg)
Cushion for 180	Bag 1	970	270	30	1	0,01	1,20	1,20	0,00
Cushion for 240	Bag 1	1570	270	30	1	0,01	1,60	1,60	0,00
Cushion for 300	Bag 1	2170	270	30	1	0,02	2,00	2,00	0,00
Cushion for 360	Bag 1	2770	270	30	1	0,02	2,40	2,40	0,00

Materials & colors

Tabletop, benches & backrest	Legs & backrest	t supports	Sunbrella® cu	shions
Iroko hardwood		Black (RAL9005) Structured powder coating		Grey chiné Sunbrella Natté
Hellwood		Earth Structured powder coating		Dark taupe Sunbrella Natté
Frame		Beach beige (RAL1019) Structured powder coating		Coconut Sunbrella Savane
Galvanized steel		Off white (RAL9002) Structured powder coating		Marble Sunbrella Lopi
		Verdigris Structured powder coating		Charcoal Sunbrella Lopi
		Reed green (RAL6013) Structured powder coating		Leaf green Sunbrella Heritage
		Copper brown (RAL8004) Structured powder coating		Rust Sunbrella Heritage
		Galvanized steel		

Materials	Key facts	Thickness	Layer thickness	Density	In/outdoor	Water	UV color fastness	Flame retarding
		mm	micron					
Iroko tabletop & benches	 Durability CLASS 1 Feels comfortable in all weather conditions Advisable to oil the wood 	30	n.a.	600 à 700 kg/m³	Outdoor & indoor	n.a.	Untreated wood turns grey after a while	/
Hellwood tabletop & benches	 Durability CLASS 1 Carries the PEFC[™] label for durable forestry Feels comfortable in all weather conditions Advisable to oil the wood 	30	n.a.	600 kg/m ³	Outdoor & indoor	n.a.	Untreated wood turns grey after a while	/
Hot dip galvanized steel frame	 Most durable method for protecting metal from rusting Protective layer Very long life span 100% recyclable Cradle to Cradle Certified[™] 	2 - 6	50 - 100	7,50 10 ³ kg/m ³	Outdoor & indoor	n.a.	Very good, galvanization will however become less shiny when used outdoors	NEN- -EN13501- 1 A1 *
Hot dip galvanized steel legs & backrest supports	 Most durable method for protecting metal from rusting Protective layer Very long life span 100% recyclable Cradle to Cradle Certified[™] 	8	50 - 100	7,50 10 ³ kg/m ³	Outdoor & indoor	n.a.	Very good, galvanization will however become less shiny when used outdoors	NEN- -EN13501- 1 A1 *
Structured powder coated aluminium legs and backrest supports	 A technique of applying dry paint to a part Electrostatically charged and sprayed onto the object More scratch-resistant than non structured powder coating 	10	50 - 100	2,70 10 ³ kg/m ³	Outdoor & indoor	n.a.	Very good: color can fade to some extent when expo- sed to UV	NEN -EN13501- 1 A2-s1 **
Sunbrella® cushions	 100% Sunbrella Acrylic Best outdoor fabric available for making cushions Dirt repellent Not waterproof, store inside! Machine washable at max. 30°C. Ironing restores the protective layer 	0,50	n.a.	260 g/m ²	Outdoor & indoor	The fa- bric has a water column of 350 mm (EN 20811)	7/8 (ISO 105-B02)	/

NEN-EN13501-1 A1

Class A1 products will not contribute to fire in any stage, including fully developed fire. For this reason, they are assumed to be capable of satisfying all requirements of all lower classes as well.

<u>NEN-EN13501-1 A2-sl</u>

Satisfying the same criteria as class B for the SBI-test according to EN 13823. In addition, under conditions of a fully developed fire these products will not significantly contribute to the fire load and fire growth


Warranty

Our quality promise, made solid. Material based warranty.

Each material has unique properties, and the warranty covers issues specific to each. Steel should not rust, coatings should not peel, and wood should not rot. We have outlined the warranty coverage for all materials in our Warranty Chart for your convenience.

Based on our 30 years of expertise with wood, fabrics and metals, we now offer 5 to 15 years warranty.





Good to know

- 'Hopper' stands for 'Hop Picker', because the range is inspired by hop gardens, harvests and beer fests.
- PEFC[™] certified wood originates from sustainably managed forests.
 The Hopper picnic legs are cut out of an aluminium or metal sheet nearly without any loss of material.

Floor fastening

Hopper picnic has an optional floor fastening set (ø 9mm), four stainless steel plates to bed fixed with bolts.

For an even more rigid anchoring system, Hopper legs can be ordered with holes ø 12mm.



Certificates

- тüv
- BIFMA
- PEFC
- Cradle to Cradle

F.A.Q.

- Q: Do you need to oil the wood?
- A: Just like other types of wood, wood will gradually become rougher and start to turn grey as a consequence of exposure to the sun and rain. Small cracks and crevices can also appear as part of this process. We strongly advise everyone to treat the furniture with our Wood Protector. This 100% natural oil controls the moisture level within the wood, which makes the planks stay stable for longer, and the layer of oil also helps to prevent spilled liquids from being absorbed, so that stains tend to stay superficial. It is best to repeat this treatment at regular intervals.

Warnings 🔥

<u>General</u>

- Do not use any sharp tools to open the packaging.
 We strongly advise against using power tools.
- We strongly advise against using power
 Tripping hazard, mind your step.
- Do not put out cigarettes on the table.
- Not grafitti proof.
- Do not leave children unattended whilst playing on the table.
- To avoid danger of suffocation, keep plastic bags away from babies and children.
- Colors can differ over years and from batch to batch.

Product

- Do not drag the table, but carry it with minimum 2 people.
- The packaging material of the legs must stay intact, you need it to attach the legs to the tabletop.
- 180 cm: max. 4 people or 320 kg per bench 240 cm: max. 5 people or 400 kg per bench - 300 cm: max. 6 people or 480 kg per bench - 360 cm: max. 7 people or 560 kg per bench.
- Regularly clean the flat surface of the legs.

Wood

- When delivered, the wood is untreated.Wood is a natural material and its look is different
- for every slat, plank and tree.Wood will gradually become rougher and start to

turn grey as a consequence of exposure to the sun and rain. We recommend oiling the wood at regular intervals depending from location and general weather conditions.

- Clean regularly with mild detergent. Never use a high pressure cleaner as this will roughen the wood's smooth surface and irreparably damage the wood's fiber.
- Thorough cleaning with Extremis Wood Cleaner.
- We strongly recommend that you treat your wood with wood protector to protect it from stains - small cracks and crevices can also appear as part of this process. We strongly advise everyone to treat the furniture with our Wood Protector.

Galvanized steel

- Galvanization will become less shiny when used outdoors.
- Flame retarding NEN-EN13501-1 A1 Class A1 products will not contribute to fire in any stage, including fully developed fire. For this reason, they are assumed to be capable of satisfying all requirements of all lower classes as well.
- Possible impurities in the immersion tank can cause black marks during galvanization, which are intrinsic to this industrial finishing technique.
- White marks on this zinc layer are also intrinsic to this procedure and will disappear when the furniture is put outdoors.

POWDER COATED PARTS

Maintenance

• Use Extremis multi cleaner, a 100% biodegradable detergent or common kitchen cleaning products. Avoid using aggressive products. These surfaces are best cleaned with a neutral cleaning product diluted in water.

GALVANIZED PARTS

Clean with lukewarm water and a mild detergent or Extremis multi cleaner.

WOOD

- Clean regularly with mild detergent.
- Thorough cleaning with Extremis Wood Cleaner.
- Oil the wood with Extremis Wood Protector. We recommend oiling the wood at regular intervals depending from location and general weather conditions.
- In order to smoothen the surface again after a thorough cleaning, lightly sand your wood with 120 grit sanding paper or a sanding pad.

SUNBRELLA

- Shake or brush off loose dirt immediately.
- Spray Extremis Multi Cleaner.
- Use a soft brush and make circular movements.
- Let the suds soak in for a moment.Rinse thoroughly to remove all soap residue.
- Simply allow to dry.
- It's also possible to put the cushion in a washing machine (max 40°C). Follow the cleaning instruction on the label.
- If the cushion has metal brackets, we recommend turning the cover inside out first to avoid damaging the washing machine. In this case, leave the zipper open about 10 cm.

RECOMMENDED USE

For Extremis Wood protector:

	0.5L	F
3 to 5 wood care treatments for 180	1 to 3 wood care treatments for 180	200 - 300 ml for one Hopper picnic 180
2 to 4 wood care treatments for 240	1 to 2 wood care treatments for 240	250 - 350 ml for one Hopper picnic 240
2 to 3 wood care treatments for 300	1 to 2 wood care treatments for 300	300 - 400 ml for one Hopper picnic 300
1 to 2 wood care treatments for 360	1 wood care treatments for 360	350 - 500 ml for one Hopper picnic 360

This industrial finishing technique may result in a rougher surface. This is intrinsic to the process.

Powder coating

- White powder coating requires more maintenance.
 Do not use abrasive scouring powders or scourers as they will scratch the surface.
- Color can fade to some extent when exposed to UV.
 Flame retarding NEN-EN13501-1 A2-sl -
- Satisfying the same criteria as Class B for the SBI-test according to EN13823. In addition, under conditions of a fully developed fire these products will nog significantly contribute to the fire load and fire growth.
- Dark colors can get very hot in sunny weather.

Sunbrella

- Not waterproof, store inside!
- Shake or brush off loose dirt immediately.
 UV color fasteness: 7/8 (ISO 105-B02).

The content of this document, in particular the mentioned models, is protected by copyrights and/or design rights. The present document and its content is communicated to you for information purposes only. Any partial or total reproduction or any other use without our prior written permission is strictly prohibited. This technical sheet remains subject to possible changes. All dimensions are in **mm**, unless mentioned otherwise. Extremis is not responsible for the errors in the documentation of products. All measurements are approximate and are provided for informational purposes only.

Tech sheet 20250514